

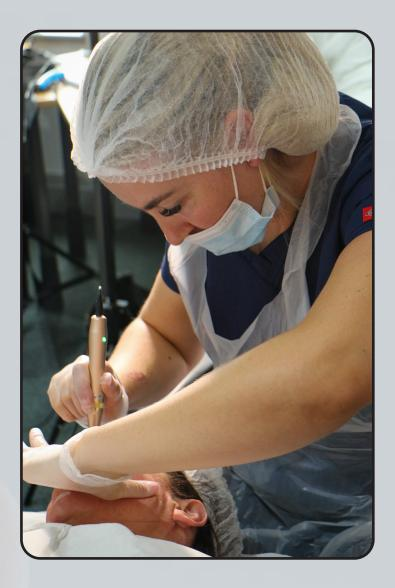
MICRONEEDLING COURSE OVERVIEW

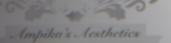
By Ampika's Aesthetics



AM I ELIGIBLE?

- If you're a medic or non-medic, everyone is welcome on this course.
- If you're a non-medic, you will need to complete the Ampika's Aesthetics Anatomy and Physiology home study, which is included in this course.
- You will complete this course will full accreditation. There is a 100% pass rate as we will continue to work with you until you can graduate.







QUALIFICATION AWARDED

Upon competition of the course, you will gain CPD accreditation in the following:



Anatomy and Physiology Microneedling Complication Management Safe Practice in Medicine

Along with this, you will also be taught a full clinical set up, business support and marketing strategies to help kick start your business.

PRE STUDY

Upon payment of your deposit, you will be sent the anatomy and physiology text book. This will be for you to study and gain a key understanding of basic anatomy and physiology. Any questions you have, please don't hesitate to get in contact with the team.

Along with Anatomy and Physiology, you will also be expected to research key topics which are COSHH, risk assessment, COVID risk assessment, first aid kit, accident log file, waste disposal and insurance. This information will be sent to you in a manual via email. A little boring we know but this leaves you more time in class to enjoy the fun, practical side. The aim of this manual is for you to get agood understanding of the key points which will be vital for your business.



TIMETABLE

DAY 1

- Introduction meet and greet
- Safe medicines management
- Safe practices in medicine

Microneedling Theory:

- Benefits of Microneedling
- Facial Anatomy
- Structure of the kkin
- Using a Derma Pen
- Technique
- Consultation process
- Contraindications
- Cautions
- Aftercare
- Recap of the course
- Gradutation



ARRIVAL

All classes start at 9:00am prompt. You are to arrive at 8:50am ready to start each day.

The courses finish at approximately 5:30pm each day but may vary depending on your course content.





BBBBB

3092

.

#Metrolink25

TRANSPORT

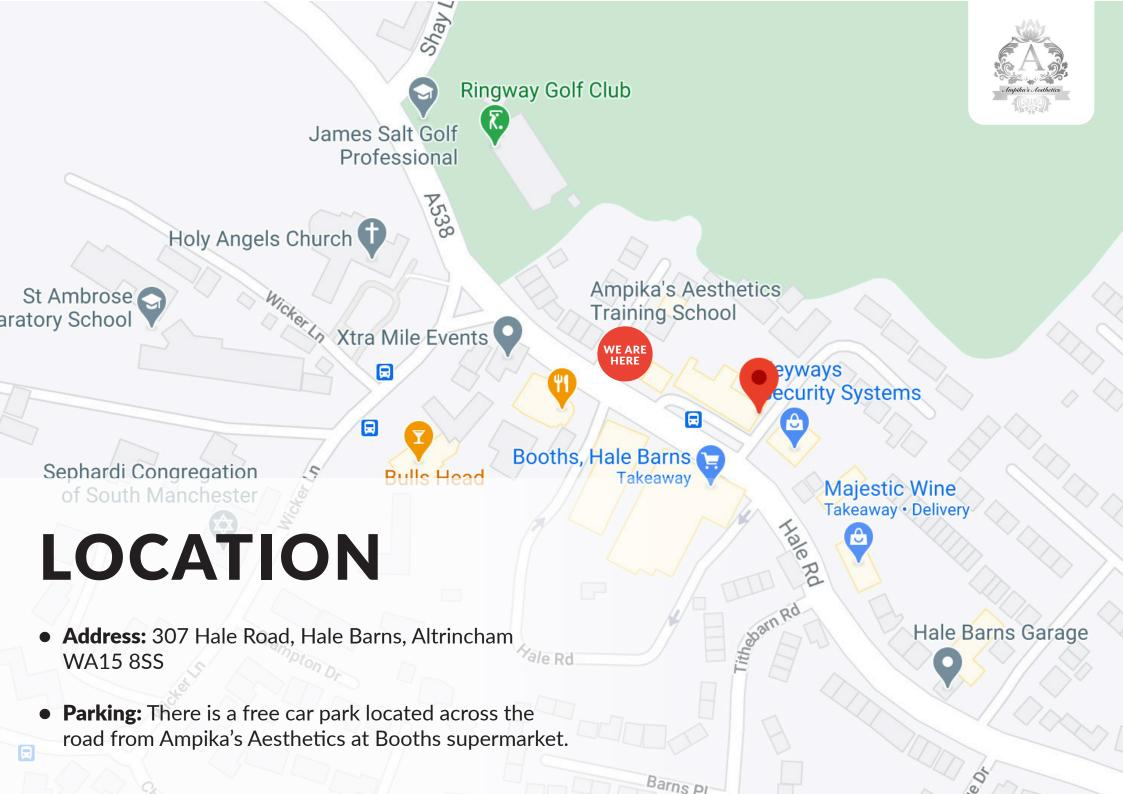
- **Bus:** There is a bus stop directly outside the training academy. Services 88, 288 and 284 stop here.
- **Tram:** The nearest tram stop to Ampika's Aesthetics is the Manchester Airport line. This stop is 3 miles from the academy.
- **Train:** The nearest train station to our academy is Hale Station as it's only 2 miles away. Another close by station is Manchester Airport which has access to more lines.
- **Taxi:** As we are situated near the airport, there is always a high number of taxi services available in the area at short notice. Uber's also available.



206

ACCOMMODATION

- **Bulls Head:** Wicker Ln, Hale Barns, Altrincham WA15 OHG *Travel Time: 2 minute walk to Ampika's Aesthetics.*
- Manchester Airport: Premiere Inn, Runger Lane, Wilmslow Road, Manchester Airport, M90 5DL Travel Time: 8 minute drive to Ampika's Aesthetics.
- **Marriot Hotel:** Hale Road, Hale Barns, Manchester WA15 8XW Travel Time: 3 minute drive to Ampika's Aesthetics.
- Hale Barns House: Oak Croft, Hale, WA15 8UU Travel Time: 3 minute drive to Ampika's Aesthetics.
- Holiday Inn: Runger Lane, Manchester Airport, Manchester, M90 5DL Travel Time: 6 minute drive to Ampika's Aesthetics.
- Airbnb in Hale Barns



DRESS CODE

Appropriate attire is needed throughout the duration of the course as this is a clinical environment.

You will be expected to:

- Wear flat, sensible, closed-toe shoes
- Wear tunic or salon wear
- Wear leggings/pants
- Have your hair tied back
- Provide your own protective face mask or visor

Failure to do so will put the clients and yourself at risk.



Ampika Pickston