



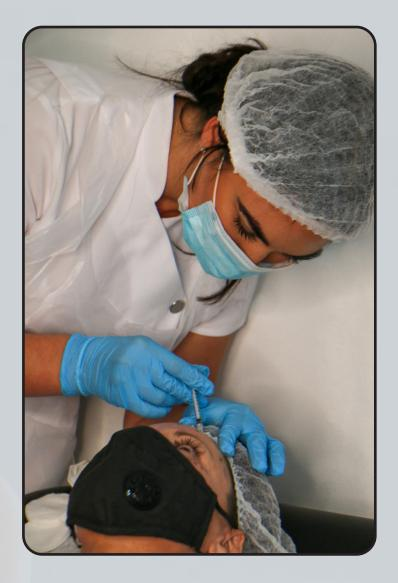
#### **PDO THREADS COURSE OVERVIEW**

By Ampika's Aesthetics



### **AMIELIGIBLE?**

- You must have your Anatomy and Physiology Level 3 & 4.
- You must also have 6 months needling experience in Microneedling or in Foundation Aesthetics such as Dermal Filler or Anti-wrinkle injections.
- If you are a total beginner please check out our Ultimate Aesthetics course. This is the pathway into injectables enabling you to go on to this course.





#### QUALIFICATION AWARDED

Upon completion of the course, you will gain CPD accreditation in the following:

#### PDO Threads

Along with this, you will also be given live models to perform your case studies on before graduation.



's Acsthetic



#### TIMETABLE

#### This is a one day course covering the following:

- Introduction meet and greet
- Revision over theory
- History of threads and PDO variables on the market
- Learning the techniques and carrying out live procedures on face and body areas of concern (Breasts, Underarms, Stomach, Crows feet, Tear trough, Chin & jawline, Forehead, Mid face & jawline, Lowerface)
- The use-age of lidocaine
- Indications
- Contraindications
- Selecting a suitable candidate
- The benefits of this treatment
- Consultation process
- Aftercare
- Sourcing the products and marketing with pricing structure:
- Course recap
- Graduation

# . Impika is Jesthetics

## ARRIVAL

All classes start at 9am prompt. You are to arrive at 8:50am ready to start each day.

The courses finish at approximately 5:30pm each day but may vary depending on your course content.

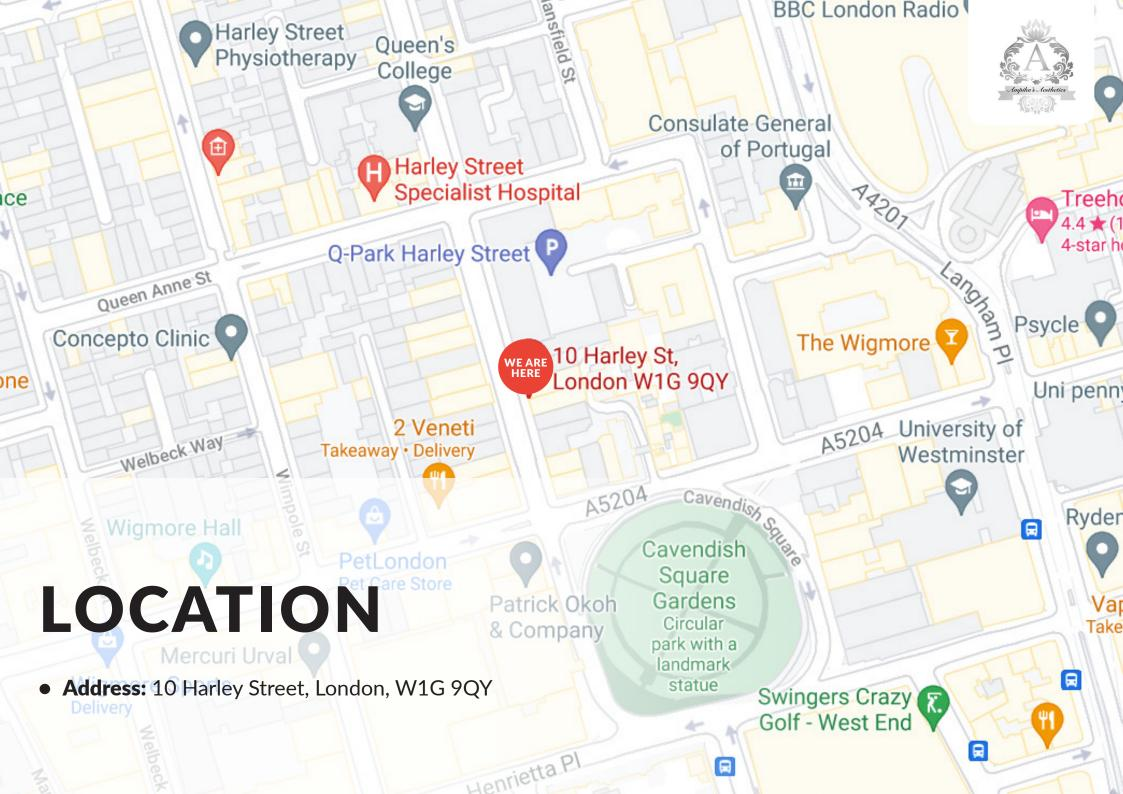
#### PLEASE NOTE THE TIMINGS OF THE COURSE WILL CHANGE TO THE FOLLOWING FROM OCTOBER 1ST 2023:

The course will start at 11am and end at 7.30pm. There are two breaks throughout the day. The first break is 3pm - 3.30pm and the second break is at 5pm - 5.30pm.

Please bring your own food and refreshments as we are limited on time as we are providing a large amount of models for you to learn and train upon.

Please arrive 10 minutes early.





I mir 2 mir

# TRANSPORT

- **Tube:** The nearest tube stations are, Bond Street, Oxford Circus & Regents Park.
- **Train:** The nearest train stations to our academy are Euston and Marylebone train stations. Both are around a 25 minute walk or a 10/15 minute taxi (depending on traffic)
- **Taxi:** As we are situated near the airport, there is always a high number of taxi services available in the area at short notice. Uber's also available.
- **Parking:** There are two main car parks situated close to Harley Street:
  - NCP London Harley Street\*
  - Q-Park Oxford Street\*

Please check availability in advance



GROL

Heathrow

256

PICCADILLY LIN

Ð



### ACCOMMODATION

• Hub by Permier Inn Brook House, Torrington Place, London, WC1E 7HN Travel time: 15 minute walk to Ampika's Aesthetics

• Hub by Premier Inn Covent Garden 110 St Martins Lane, London, WC2N 4BA Travel time: 15 minute walk to Ampika's Aesthetics

• Holiday inn Regents Park Carburton Street, London, W1W 5EE Travel time: 10 minute walk to Ampika's Aesthetics

206

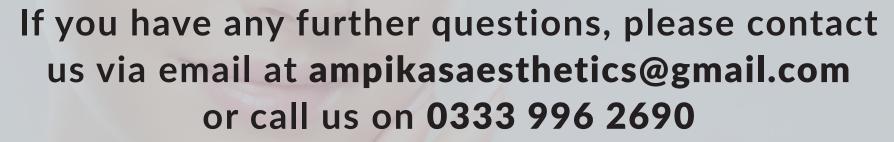
### DRESS CODE

Appropriate attire is needed throughout the duration of the course as this is a clinical environment.

#### You will be expected to:

- Wear flat, sensible, closed-toe shoes
- Wear tunic or salon wear
- Wear leggings/pants
- Have your hair tied back
- Provide your own protective face mask or visor

Failure to do so will put the clients and yourself at risk.



Ampika Pickston