

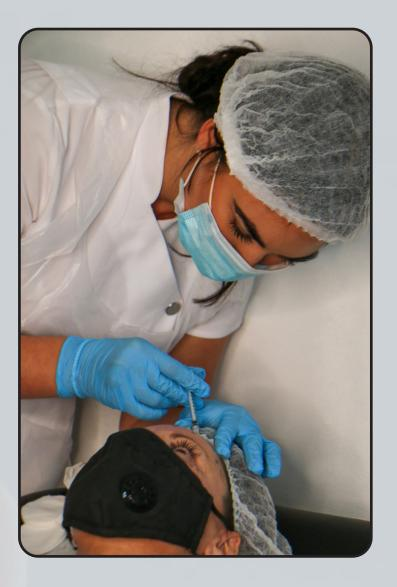
## GOLD AESTHETICS COURSE OVERVIEW

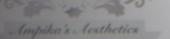
By Ampika's Aesthetics



## **AMIELIGIBLE?**

- No experience required. Total beginners accepted.
- A good understanding of written/spoken English in order to complete assignments.







CREDITATIC

APPROVED CENTRE

## QUALIFICATION AWARDED

Upon competition of the course, you will gain CPD and Qualifi accreditation in the following:

Anatomy and Physiology accreditation
Basic life support CPD accreditation
Foundation Anti wrinkle & Dermal filler accreditation
Advanced Anti wrinkle & Dermal filler accreditation
Superficial and medium strength chemical peels accreditation
Microneedling accreditation
Level 4 qualification in skin rejuvenation for aesthetic practice
Level 5 in Aesthetic Practice qualification

Along with this, you will also be taught a full clinical set up, business support and marketing strategies to help kick start your business.



### ULTIMATE AESTHETICS TIMETABLE

This is a three day practical course and one day virtual training to cover all the aspects of theory and practical training. Within your first virtual day of training and practical days these are the subjects and practical assessments you will learn and gain accreditation in :

- Introduction meet and greet.
- Safe Medicines Management
- Safe Practices in Medicine
- Facial Anatomy
- Derma Pen and Mesotherapy
- Botulinum Toxin injections on live models
- Dermal Filler injections on live models
- Biotin & B12 injections on live models
- Microneedling on live models





THE

GROUI

### ULTIMATE AESTHETICS TIMETABLE

### **Theory of Anti-Wrinkle Injections**

- Benefits of Anti-Wrinkle Injections
- Pharmacology
- Development of Botulinum Toxins + Mode of Action
- Onset of Anti-Wrinkle Injections
- Basic Anti-Wrinkle Injection Areas
- Consultation process
- Contraindications
- Cautions
- Injection Techniques
- Preparing to inject
- Facial Muscles
- Areas and Units
- Aftercare

#### Theory of Microneedling & Mesotherapy

#### **Dermal Filler Theory**

- Benefits of Dermal Fillers
- Hyaluronic Acid
- Basic Filler Areas
- Structure of the Skin
- Arteries Feeding the Face
- Consultation Process
- Contraindications
- Cautions
- Injection Techniques
- Preparing to inject
- Lip Anatomy
- Emergency Reversal Protocol
- Elective Reversal Protocol
- Administration of Hyalase
- Aftercare



### ULTIMATE AESTHETICS TIMETABLE

- Demonstration of Dermal Fillers on live model
- Practical Case Studies of Naso fold, Marionette lines, vermilion board, volume of bottom and top lip
- Clinical set up
- Business structure
- Social media and marketing

- Recap questions
- Demonstration of Anti-Wrinkle Injecatbles
- Practical Case Studies of Crows feet, Forehead, and Frown lines.
- Recap of Course
- Graduation





### MICRONEEDLING

On the first day you will carrying out microneedling on each other so you must all participate and engage in this activity of treatment to allow Ampikas Aesthetics to qualify and pass you on this area which is crucial to gain insurance.

You are required to turn up make up free so the training academy are ready to go through your consultation and carry out your treatment.

We appreciate this is not always possible. Removing makeup can take up valuable time within your appointment. The other alternative is if you have specific makeup removers you wish to use you are welcome to bring them to remove your makeup before treatments commence.



### **LEVEL 4 COURSE OVERVIEW**

#### Level 4 course consists of:

• EIGHT TRAINING MODULES

Units completed on this course in the following areas:

- Health, safety and hygiene for aesthetic procedures
- Client consultation for aesthetic procedures
- The biochemistry and biology of cells
- Skin morphology and the inflammatory response
- Skin disorders and diseases relative to aesthetic practice
- Skin rejuvenation using microneedling
- Skin rejuvenation using superficial chemical peels
- Skincare to support aesthetic procedures





### **LEVEL 5 COURSE OVERVIEW**

Level 5 course consists of:

- FIVE MODULES
- TWO ASSIGNMENTS
- PRACTICAL DAYS

The practical days will be allocated within your training schedule. The modules and Assignments are structured and need to be completed by set dates.

In the first month, you will read through the manuals provided in the training portal for Level 5. This equates to reading each day for an hour or so.

Units completed on this course in the following areas:

- Legal and Regulatory Requirements in Aesthetic Practice
- Professional Standards within Aesthetic Practice
- Working Collaboratively with Healthcare Professionals
- Anatomy, Physiology and Morphology of the Ageing Face
- Skin Micro-needling and Chemical Peels



# ADVANCED ANTI-WRINKLE & DERMAL FILLER TIMETABLE

### DAY 1

- Introduction meet and greet.
- Theory of Advanced Filler & Advanced Anti Wrinkle Injectables
  - Benefits of Advanced Filler & Advanced Anti Wrinkle Injectables
  - Contraindications
  - Cautions
  - Injection techniques
  - Preparing to inject
  - Lessening and eliminating lines and wrinkles
  - Softening features
  - Facial muscles and arteries
  - Areas (Jaw Augmentation, Non surgical Rhinoplasty, Cheek Augmentation, Chin Augmentation, Tear Trough Russian Lip Technique, Temporalis)
  - Marking up
  - Areas and units (Downward smile, Gummy smile, Hyperhidrosis, Brow lift, Neck lift, Bunny lines, Nose flair and tip, Masseter jawline, Mentalis, Marionette lines, Perioral lines, Infraorbital lines
  - Aftercare
  - Demonstration of Advanced Filler & Advanced Anti Wrinkle Injectables on live model
  - Practical case studies on live models



## ADVANCED ANTI-WRINKLE & DERMAL FILLER TIMETABLE

### DAY 2

- Demonstration of Advanced Filler & Advanced Anti Wrinkle Injectables on live model
- Practical case studies on live models
- Course recap
- Graduation





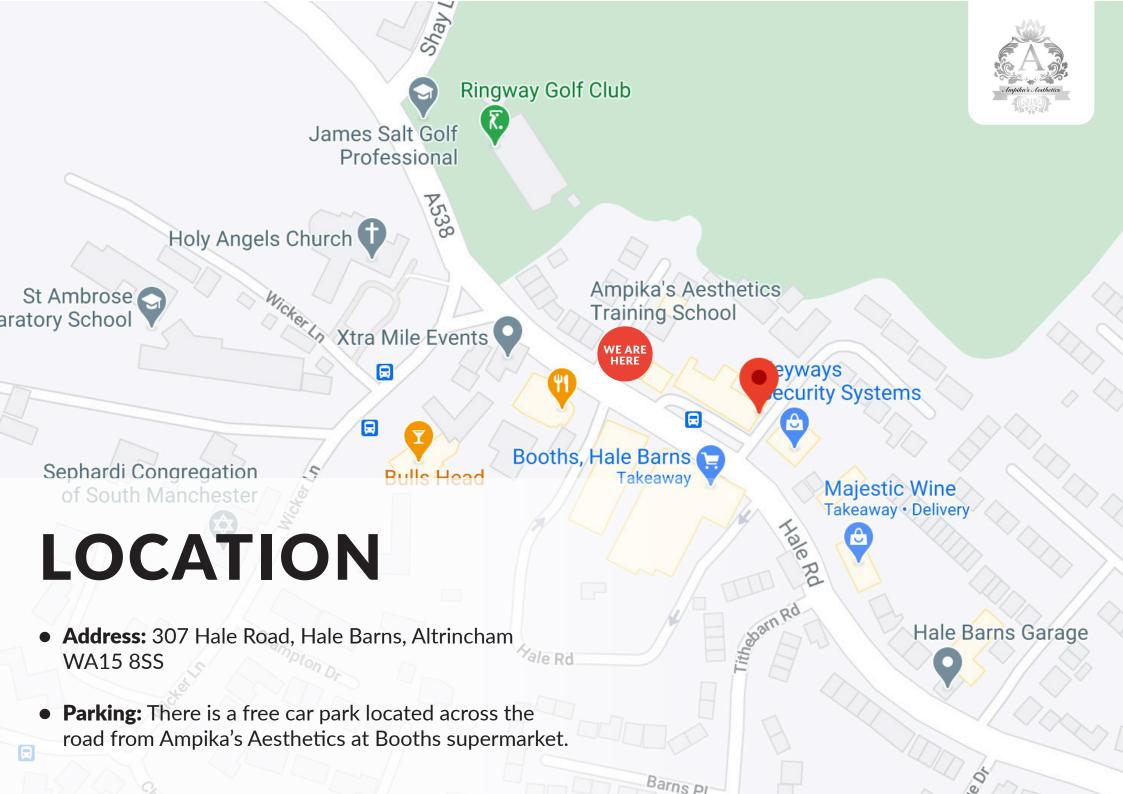


# ARRIVAL

All classes start at 9:00am prompt. You are to arrive at 8:50am ready to start each day.

The courses finish at approximately 5:30pm each day but may vary depending on your course content.







BBBBB

3092

.

#Metrolink25

# TRANSPORT

- **Bus:** There is a bus stop directly outside the training academy. Services 88, 288 and 284 stop here.
- **Tram:** The nearest tram stop to Ampika's Aesthetics is the Manchester Airport line. This stop is 3 miles from the academy.
- **Train:** The nearest train station to our academy is Hale Station as it's only 2 miles away. Another close by station is Manchester Airport which has access to more lines.
- **Taxi:** As we are situated near the airport, there is always a high number of taxi services available in the area at short notice. Uber's also available.



206

# ACCOMMODATION

- **Bulls Head:** Wicker Ln, Hale Barns, Altrincham WA15 OHG *Travel Time: 2 minute walk to Ampika's Aesthetics.*
- Manchester Airport: Premiere Inn, Runger Lane, Wilmslow Road, Manchester Airport, M90 5DL Travel Time: 8 minute drive to Ampika's Aesthetics.
- **Marriot Hotel:** Hale Road, Hale Barns, Manchester WA15 8XW Travel Time: 3 minute drive to Ampika's Aesthetics.
- Hale Barns House: Oak Croft, Hale, WA15 8UU Travel Time: 3 minute drive to Ampika's Aesthetics.
- Holiday Inn: Runger Lane, Manchester Airport, Manchester, M90 5DL Travel Time: 6 minute drive to Ampika's Aesthetics.
- Airbnb in Hale Barns

# DRESS CODE

Appropriate attire is needed throughout the duration of the course as this is a clinical environment.

#### You will be expected to:

- Wear flat, sensible, closed-toe shoes
- Wear tunic or salon wear
- Wear leggings/pants
- Have your hair tied back
- Provide your own protective face mask or visor

Failure to do so will put the clients and yourself at risk.



Ampika Pickston