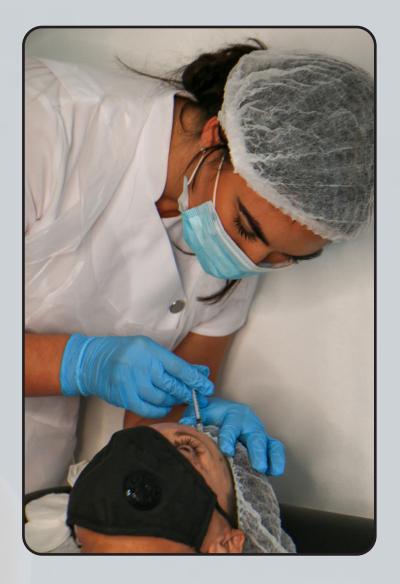


#### PRP COURSE OVERVIEW By Ampika's Aesthetics



#### **AM I ELIGIBLE?**

- This course is designed for medics and non-medics who are injectable trained or microneedling trained and have been practicing for 6 months.
- If you're not injectable trained, you can attend our beginners course, Ultimate Aesthetics, to gain injectable qualification before attending this course.
- You will complete this course will full accreditation. There is a 100% pass rate as we will continue to work with you until you can graduate.



#### QUALIFICATION AWARDED

Upon competition of the course, you will gain CPD accreditation in the following:

#### 

Along with this, you will also be taught a full clinical set upand client consultation to help kick start your clinic.

CCREDITATIC



## TIMETABLE

#### The one day course is split between practical and theory-based modules including

- Anatomy & Physiology recap
- Product discussion
- Techniques taught /mesotherapy/ stamping/ microneedling
- Venepuncture / centrafuse
- Areas covered includes
- Client suitability assessment and consultation
- Aftercare
- Side effects and complications
- Practice on a live model

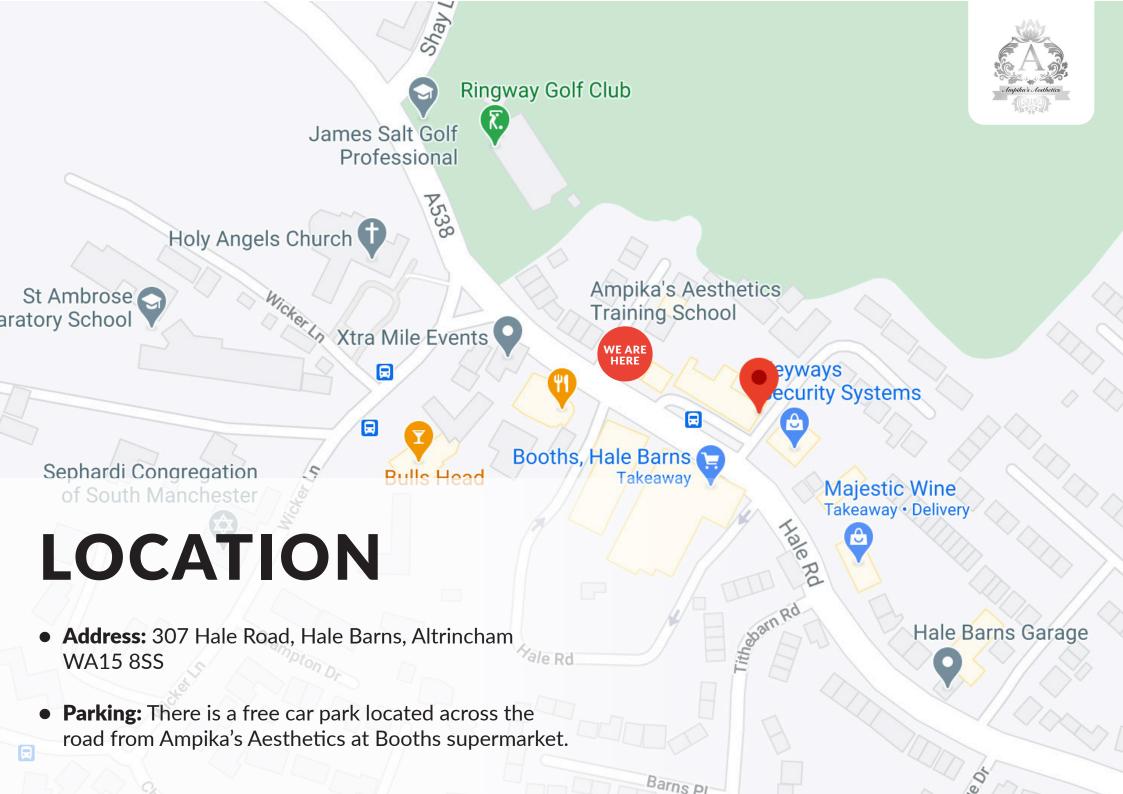


## ARRIVAL

You should arrive to your course 10 minutes early to be ready to start on time.

All of our courses have different timings so please contact the school to see what time your course will start.







BBBBB

3092

.

#Metrolink25

# TRANSPORT

- **Bus:** There is a bus stop directly outside the training academy. Services 88, 288 and 284 stop here.
- **Tram:** The nearest tram stop to Ampika's Aesthetics is the Manchester Airport line. This stop is 3 miles from the academy.
- **Train:** The nearest train station to our academy is Hale Station as it's only 2 miles away. Another close by station is Manchester Airport which has access to more lines.
- **Taxi:** As we are situated near the airport, there is always a high number of taxi services available in the area at short notice. Uber's also available.



206

## ACCOMMODATION

- **Bulls Head:** Wicker Ln, Hale Barns, Altrincham WA15 OHG *Travel Time: 2 minute walk to Ampika's Aesthetics.*
- Manchester Airport: Premiere Inn, Runger Lane, Wilmslow Road, Manchester Airport, M90 5DL Travel Time: 8 minute drive to Ampika's Aesthetics.
- **Marriot Hotel:** Hale Road, Hale Barns, Manchester WA15 8XW Travel Time: 3 minute drive to Ampika's Aesthetics.
- Hale Barns House: Oak Croft, Hale, WA15 8UU Travel Time: 3 minute drive to Ampika's Aesthetics.
- Holiday Inn: Runger Lane, Manchester Airport, Manchester, M90 5DL Travel Time: 6 minute drive to Ampika's Aesthetics.
- Airbnb in Hale Barns

## **DRESS CODE**

The chosen uniform should be clean and well pressed and made of cotton or a polycotton, which may potentially be boil washed. It should be comfortable and allow a full range of movement and be worn whenever they are carrying out treatments/procedures

- Students should change into their uniform when they arrive at the centre/clinic, to avoid any contamination of their clothing during their journey to your centre/clinic
- Lower arms should be bare, to avoid any cross-contamination
- A new disposable apron should be used for each client/patient
- Face masks and gloves should be worn by the practitioner
- Use of universal infection control precautions, clean and disinfected environment, effective handwashing
- Use of PPE (gloves, masks, visors, eyewear, apron), sharps safety, sterilised tools and equipment and skin preparation to reduce risk of infection.)
- Minimal jewellery should be worn plain wedding band and stud piercings only
- Hair should be clean and securely tied back off the face and collar, hairnets may be worn
- Nail extensions should not be worn, we are aware gloves are worn for most aesthetics procedures; however, length is an issue and may affect the application of the procedure
- Nails should be short, clean, and free from varnish, long nails harbour more dirt and bacteria than short nails and could contribute to the spread of infections
- Shoes should be clean, low heeled, closed in and comfortable. Ideally, they should only be worn in the clinic/centre .
- NO COATS OR CARDIGANS TO BE WORN OVER YOUR SCRUBS OR WORKING OUTFIT whilst you are carrying out any treatments.
- Should you be cold please wear extra body layers to help promote a stable body temperature. Thermal skin vests can be worn under your tunics.
- Shoes MUST BE CLEAN covering all of the feet.
- NO sling backs.
- NO strappy shoes.
- NO open parts of the foot or toes to be exposed.
- NO fringes that are hitting your eyebrows or lower must be clipped back securely.

PLEASE DO NOT TURN UP without taking the above into consideration. This will hinder your learning experience should you not act responsibly and maintain professionalism at all times.



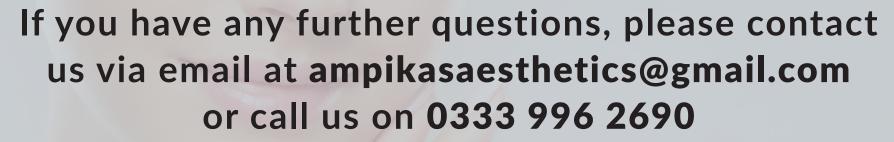
#### BEHAVIOUR

Your behaviour, body language and tone of voice are to conform to a positive and professional student manner. The training school has a ZERO tolerance to abuse of any kind.

#### **Recommended Behaviour:**

- All bags, outerwear, phones, and personal belongings should be stored in provided lockers/storage areas, unless otherwise arranged with the tutor
- Water is the only drink permitted in sessions
- No other food or drinks are permitted

N.B. We can at times permit a learner to use their phone in the session to take before and after pictures, learners must always maintain a sterile field. Phones should be cleaned when they are brought into the session, gloves are applied after the before pictures and removed before the after pictures.



Ampika Pickston